Equality Information 2019/20



Introduction

Gedling Borough Council recognises that the people it serves have different needs and priorities. The Council is committed to treating all of its customers and staff fairly and without discrimination and prejudice. The Council is also committed to providing equal access to our services, citizen participation and employment and training opportunities.

Publication of the Equality Information 2019/20 contains:

- Equality profile of the borough's population and
- Equality monitoring data relating to our services

Our responsibility is to publish equality information, as required by Equality Act 2010. We will review information gathered and publish all available information annually, with a view to extending both the range and scope of data held, where appropriate to the service.

In addition to the Equality Information, The Equalities Act 2010 requires the Council to publish at least one objective (at least every 4 years) aimed at achieving the following:

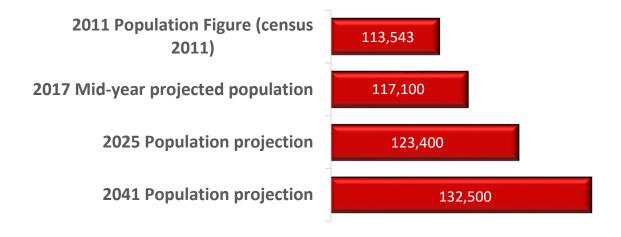
a) eliminating discrimination, harassment, victimisation and other conduct that is prohibited by or under the Act

b) advancing equality of opportunity between persons who share a relevant protected characteristic and persons who do not share it

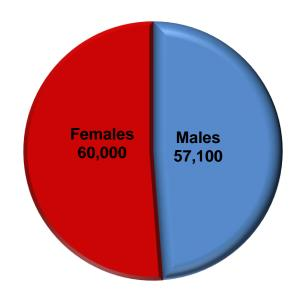
c) fostering good relations between persons who share a relevant protected characteristic and persons who do not share it.

The Council's current equality objectives are embedded in the current **Gedling Plan 2020-2023**, its priorities, objectives and key actions. In this way, the Council can ensure the equality objectives are aligned with the corporate priorities.

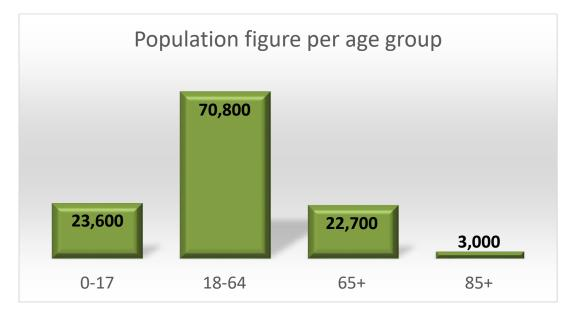
Population



Gender



Source: ONS, Mid-Year Estimates (2017)



Source: ONS, Mid-Year Estimates (2017)

Religion

| | Percentage of population of Gedling Borough | Number of people of Gedling Borough |
|---------------------|---|--|
| Christian | 57.1 | 64,830 |
| Muslim (Islam) | 1.4 | 1,535 |
| Sikh | 0.6 | 724 |
| Hindu | 0.5 | 531 |
| Buddhist | 0.3 | 308 |
| Other religion | 0.3 | 381 |
| No religion | 32.7 | 37,123 |
| Religion not stated | 7.1 | 8,019 |

Source: ONS, Mid-Year Estimates (Census 2011)

Ethnicity

| Ethnic group | Percentage of population of Gedling Borough | Number of people of Gedling Borough |
|---|---|--|
| People in White (Non British) Ethnic Group (% of total population) | 2.7 | 3,105 |
| White: English/Welsh/Scottish/Northern Irish/British | 90.3 | 102,551 |
| White: Irish | 0.8 | 891 |
| White: Gypsy or Irish Traveller | 0.0 | 32 |
| White: Other White | 1.9 | 2,182 |
| Mixed/multiple ethnic group: White and Black Caribbean | 1.3 | 1,500 |
| Mixed/multiple ethnic group: White and Black African | 0.2 | 240 |
| Mixed/multiple ethnic group: White and Asian | 0.5 | 521 |
| Mixed/multiple ethnic group: Other Mixed | 0.3 | 358 |
| Asian/Asian British: Indian | 1.2 | 1,366 |
| Asian/Asian British: Pakistani | 0.9 | 962 |
| Asian/Asian British: Bangladeshi | 0.1 | 67 |
| Asian/Asian British: Chinese | 0.4 | 411 |
| Asian/Asian British: Other Asian | 0.5 | 537 |
| Black/African/Caribbean/Black British: African | 0.3 | 370 |
| Black/African/Caribbean/Black British: Caribbean | 1.0 | 1,118 |
| Black/African/Caribbean/Black British: Other Black | 0.2 | 165 |
| Other ethnic group: Arab | 0.1 | 68 |
| Other ethnic group: Any other ethnic group | 0.2 | 204 |

Source: ONS, Mid-Year Estimates (Census 2011)

Marital Status

| | Percentage of population of Gedling Borough | Number of people of Gedling Borough |
|--|--|---|
| Single (never married or never registered a same-sex civil partnership) | 31.0 | 28,838 |
| Living in a couple: Married or in a registered same-sex civil partnership | 49.5 | 46,124 |
| In a registered same-sex civil partnership (% of total population aged 16 and over) | 0.2 | 211 |
| Separated (but still legally married or still legally in a same-sex civil partnership) | 2.5 | 2,296 |
| Divorced or formerly in a same-sex civil partnership which is now legally dissolved | 9.5 | 8,804 |
| Widowed or surviving partner from a same- sex civil partnership | 7.4 | 6,913 |

Source: ONS, Mid-Year Estimates (Census 2011)

Equality monitoring data per service

| Protected characteristic | Service | |
|-----------------------------|--|--|
| | Personnel | 2019/20 |
| | Proportion of top 5% of earners that declare a disability as defined in Equality Act ¹ | 0.00% |
| D I S | Proportion of all employees meeting Equality Act definition of disability Recruitment | 2.70% |
| A | Proportion of people with declared disability: | |
| B | Applicants Appointees | 3.61% 2.27% |
| | Housing Needs | 2019/20 |
| L I T Y | % of applicants to the Homesearch ² scheme who have: physical disability mental illness learning disability speech impairment hearing impairment visual impairment | 33.3% 25.7% 7.0% 0.8% 7.2% 4.9% |
| | Leisure ³ | 2019/20 |
| | Disability No disability | 3.9% 96.1% |
| | | |

¹ **Definition of 'disability'** under the Equality Act 2010 - The Equality Act defines a disabled person as someone who has a physical or mental impairment that has a substantial and long-term adverse effect on his or her ability to carry out normal day-to-day activities.

² All housing association properties in Gedling are now allocated by a Choice Based Lettings scheme. This scheme is called Homesearch, and is run in partnership with Broxtowe and Rushcliffe Borough Councils, and with the housing association working in the area.

³ The evidence for leisure is based on "The profile of Gedling Leisure Cards' taken in March 2020.

| | Personnel | 2019/20 |
|--------|---|------------------|
| | Proportion of top 5% earners from Black Minority Ethnic background | 0.0% |
| | Proportion of employees from Black Minority Ethnic background | 2.90% |
| | Recruitment year Proportion of White UK candidates: | |
| R | Applicants: Appointed: | 86.32% 95.45% |
| A C | Employee Relations cases registered Proportion that were White UK: Conduct: | 100.0% |
| C | Grievance: Leisure Services ⁴ | N/A 2019/20 |
| Е | | 2019/20 |
| | White. | 90% |
| | BME | 10% |
| | | |
| | | |
| | | |
| | | |
| | | |
| | | |
| | | |
| | | |

⁴ The evidence for leisure is based on "The profile of Gedling Leisure Cards' taken in March 2020.

| | Housing Needs | 2019/20 |
|---|---|---------------------------------------|
| R | % of applicants of the Homesearch ⁵ scheme who declared themselves as : | |
| | Asian or Asian British | 2.3% |
| Α | Black or Black British | 3.7% |
| | Chinese | 0.0% |
| C | White and Asian | 0.5% |
| _ | White and Black | 2.7% |
| E | White Other | 1.0% |
| | White British | 81.1% |
| | White Irish | 1.0% |
| | Other | 1.0% |
| | Not stated | 6.7% |
| | | |
| | Personnel | 2019/20 |
| G | % of total workforce Female Male | 49.59% 50.41% |
| Е | Proportion of top 5% of earners Female | 50% |
| Ν | Male | 50% |
| D | Recruitment Proportion of candidates: | |
| Е | Applications: Male Female: Appointed: Male : Female: | 63.05% 36.95 % 55.55% 44.45% |
| R | Of the internal cases registered, the proportion that were male: | |
| | Conduct Grievance | 100% 0% |
| | | |

⁵ All housing association properties in Gedling are now allocated by a Choice Based Lettings scheme. This scheme is called Homesearch, and is run in partnership with Broxtowe and Rushcliffe Borough Councils, and with the housing association working in the area

| | Leisure Services ⁶ | 2019/20 |
|---|-------------------------------|---------|
| G | Male | 48% |
| E | Female | 52% |
| Ν | | |
| D | | |
| Е | | |
| R | | |

| G | Housing Needs | 2019/20 |
|---|--|----------------|
| E | % of applicants of the Homesearch ⁷ scheme who are: | |
| Ν | | |
| D | Male Female | 31.0% 69.0% |
| Е | | |
| R | | |

| Sexual | % of applicants of the Homesearch ⁸ scheme who are: | 2019/20 |
|-------------|---|--|
| Orientation | Bisexual Gay man Gay woman Heterosexual Prefer not to say | 1.1% 1.0% 0.3% 81.6% 16.0% |

⁶ The evidence for leisure is based on "The profile of Gedling Leisure Cards' taken in March 2020.

⁷ All housing association properties in Gedling are now allocated by a Choice Based Lettings scheme. This scheme is called Homesearch, and is run in partnership with Broxtowe and Rushcliffe Borough Councils, and with the housing association working in the area.

| | % of applicants of the Homesearch ^s scheme who declared gender reassignment | 2019/20 0.1% |
|--|--|------------------------|
|--|--|------------------------|

| | % of applicants of the Homesearch ¹⁰ scheme | 2019/20 |
|-------------------------------|--|---------|
| Pregnancy and Maternity | who were pregnant at the time of application | 4% |

⁹ All housing association properties in Gedling are now allocated by a Choice Based Lettings scheme. This scheme is called Homesearch, and is run in partnership with Broxtowe and Rushcliffe Borough Councils, and with the housing association working in the area

| | Personnel | 2019/20 |
|--------|--|--|
| | Workforce age | |
| | Under 20 | 1.3% |
| | 20-29 | 8.0% |
| | 30-39 | 18.1% |
| | 40-49 50-59 | 26.1% 29.6% |
| | 60-64 | 10.1% |
| | 65-70 | 5.3% |
| | Over 70 | 1.5% |
| | Housing Needs | 2019/20 |
| | % of applicants of the Homesearchs ¹¹ scheme who belong to the following group age: | |
| A G | 18-24 25-44 45-59 60-64 65-74 | 11.4% 36.0% 20.9% 6.6% 14.0% |
| E | 75+ | 11.1% |
| | Leisure ¹² | 2019/20 |
| | 0-15 yrs | 51% |
| | 16-24 yrs | 11% |
| | 25-34 yrs | 9% |
| | 35-44 yrs | 9% |
| | 45-54 yrs | 8% |
| | 55+yrs | 11% |
| | | |
| | | |

¹¹ All housing association properties in Gedling are now allocated by a Choice Based Lettings scheme. This scheme is called Homesearch, and is run in partnership with Broxtowe and Rushcliffe Borough Councils, and with the housing association working in the area

¹² The evidence for leisure is based on "The profile of Gedling Leisure Cards' taken in March 2020.

| | Personnel | 2019/20 |
|-------------|---|---|
| R | Proportion of workforce who declared their religion: | |
| | Christian None | 53.0% 43.5% |
| E | Other Muslim | 43.5% 2.6% 0.9% |
| L | | |
| I | Housing Needs | 2019/20 |
| G I O | % of applicants of the Homesearch ¹³ scheme who declared their religion as: Buddhist Christian Hindu Jewish Muslim | 0.2% 32.7% 0.4% 0.2% 2.5% 0.2% |
| Ν | Sikh None/Undeclared | 0.2% 59.4% 4.4% |

¹³ All housing association properties in Gedling are now allocated by a Choice Based Lettings scheme. This scheme is called Homesearch, and is run in partnership with Broxtowe and Rushcliffe Borough Councils, and with the housing association working in the area